

Sussex Research

Honey bee colony losses

Peter Neumann, Norman Carreck

Publication date

01-01-2010

Licence

This work is made available under the Copyright not evaluated licence and should only be used in accordance with that licence. For more information on the specific terms, consult the repository record for this item.

Citation for this work (American Psychological Association 7th edition)

Neumann, P., & Carreck, N. (2010). *Honey bee colony losses* (Version 1). University of Sussex. https://hdl.handle.net/10779/uos.23393654.v1

Published in Journal of Apicultural Research

Link to external publisher version https://doi.org/10.3896/IBRA.1.49.1.01

Copyright and reuse:

This work was downloaded from Sussex Research Open (SRO). This document is made available in line with publisher policy and may differ from the published version. Please cite the published version where possible. Copyright and all moral rights to the version of the paper presented here belong to the individual author(s) and/or other copyright owners unless otherwise stated. For more information on this work, SRO or to report an issue, you can contact the repository administrators at sro@sussex.ac.uk. Discover more of the University's research at https://sussex.figshare.com/



Neumann, Peter and Carreck, Norman L

Honey bee colony losses

Article (Unspecified)

Original citation:

Neumann, Peter and Carreck, Norman L (2010) Honey bee colony losses. Journal of Apicultural Research, 49 (1). pp. 1-6. ISSN 2078-6913

This version is available from Sussex Research Online: http://sro.sussex.ac.uk/43682/

This document is made available in accordance with publisher policies and may differ from the published version or from the version of record. If you wish to cite this item you are advised to consult the publisher's version. Please see the repository URL above for details on accessing the published version

Copyright and reuse:

Sussex Research Online is a digital repository of the research output of the University.

Copyright and all moral rights to the version of the paper presented here belong to the individual author(s) and/or other copyright owners. To the extent reasonable and practicable, the material made available in SRO has been checked for eligibility before being made available.

Copies of full text items generally can be reproduced, displayed or performed and given to third parties in any format or medium for personal research or study, educational, or not-for-profit purposes without prior permission or charge, provided that the authors, title and full bibliographic details are credited, a hyperlink and/or URL is given for the original metadata page and the content is not changed in any way.

GUEST EDITORIAL

Honey bee colony losses

Peter Neumann^{1,2,*} and Norman L Carreck^{3,4}

¹Swiss Bee Research Centre, Agroscope Liebefeld-Posieux Research Station ALP, CH-3033 Bern, Switzerland.
 ²Department of Zoology and Entomology, Rhodes University, Grahamstown 6140, South Africa.
 ³International Bee Research Association, 16, North Road, Cardiff, CF10 3DY, UK.
 ⁴Department of Biological and Environmental Science, University of Sussex, Falmer, Brighton, East Sussex, BN1 9QG, UK.

Received 13 December 2009, accepted subject to revision 15 December 2009, accepted for publication 16 December 2009.

*Corresponding author: Email: peter.neumann@alp.admin.ch

Keywords: Apis mellifera, colony losses. honey bee, Varroa destructor

Apiculture has been in decline in both Europe and the USA over recent decades, as is shown by the decreasing numbers of managed honey bee (*Apis mellifera* L.) colonies (Ellis *et al.*, 2010; Potts *et al.*, 2010). It therefore is crucial to make beekeeping a more attractive hobby and a less laborious profession, in order to encourage local apiculture and pollination. Apart from socio-economic factors, which can only be addressed by politicians, sudden losses of honey bee colonies have occurred, and have received considerable public attention. Indeed, in the last few years, the world's press has been full of eye catching but often uninformative headlines proclaiming the dramatic demise of the honey bee, a world pollinator crisis and the spectre of mass human starvation. "Colony Collapse Disorder" (CCD) in the USA has attracted

Apiculture has been in decline in both Europe and the USA over recentgreat attention, and scientists there and in Europe are working harddecades, as is shown by the decreasing numbers of managed honeyto provide explanations for these extensive colony losses. Colonybee (Apis mellifera L.) colonies (Ellis et al., 2010; Potts et al., 2010).losses have also occurred elsewhere (Figs 1 and 2), but examinationIt therefore is crucial to make beekeeping a more attractive hobbyof the historical record shows that such extensive losses are notand a less laborious profession, in order to encourage local apicultureunusual (vanEngelsdorp and Meixner, 2009).

Almost exactly a century ago, in 1906, beekeepers on the Isle of Wight, a small island off the south coast of England, noticed that many of their honey bee colonies were dying, with numerous bees crawling from the hive, unable to fly. Despite some sceptical beekeepers suggesting that this was "paralysis", a condition which had long been known, the colony losses were widely reported in the media, and beekeepers became convinced that the cause was a novel

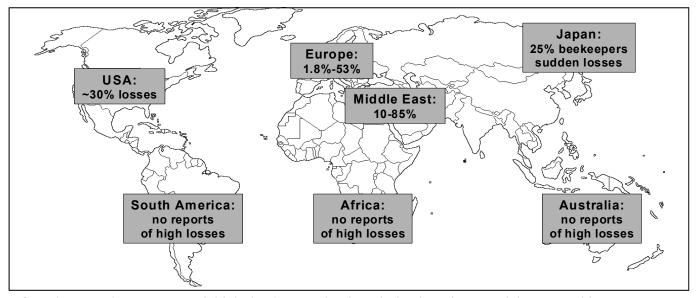


Fig. **1**. The *Varroa destructor* equator of global colony losses. So far, elevated colony losses have recently been reported from Europe (Crailsheim *et al.*, 2009), the USA (vanEngelsdorp *et al.*, 2009; 2010), the Middle East (Haddad *et al.*, 2009; Soroker *et al.*, 2009), and Japan (Guttierrez, 2009), but not from South America, Africa and Australia. Colonies of African honey bees and Africanized honey bees in South America survive without *V. destructor* treatment, whilst the mite has not yet been introduced into Australia. This global picture indicates a central role of this particular ectoparasitic mite for colony losses.





and highly infectious disease, and the condition was soon reported from all parts of Britain. Within a few years, all losses of bees in Britain, from whatever cause, were ascribed to "Isle of Wight Disease" (Bailey and Ball, 1991; Bailey, 2002).

The response of the scientific community was instructive. Initially, the UK Government sent the eminent entomologist A D Imms to the Isle of Wight, but being unfamiliar with bees, he was unable to throw much light on the problem (Bailey and Ball, 1991). Other scientists soon made suggestions. By 1912, Fantham and Porter became convinced that the cause was the microsporidium Nosema apis, but this view was overshadowed by the discovery in 1919 of the tracheal mite Acarapis woodi (Rennie et al., 1921). Conventional wisdom and beekeeping text books soon accepted that this impressive torical "Isle of Wight Disease" episode, and many lessons can be mite was the cause of the "Isle of Wight Disease", yet close examination of the original paper shows that this could not be so. Rennie et al.'s experimental results clearly demonstrated that some

bees heavily infested with the mite were able to fly normally, yet other crawling bees, exhibiting the symptoms of the disease, contained no mites. One can only conclude that carried away by the excitement of their new discovery, they had failed to test Koch's Postulates, and had jumped to conclusions.

Sober reassessment of the "Isle of Wight Disease" many years later (Bailey and Ball, 1991; Bailey, 2002) led to the conclusion that the disease had been due to a combination of factors, in particular, infection by chronic bee paralysis virus (completely unknown at the time), together with poor weather which inhibited foraging, and an excess of bee colonies being kept for the amount of forage available.

The recent concern over CCD has much in common with the hislearned. Initial concern about colony losses in one particular area, the USA, has led to global media attention. Moreover, colony losses throughout the world are being ascribed to CCD, yet that term was

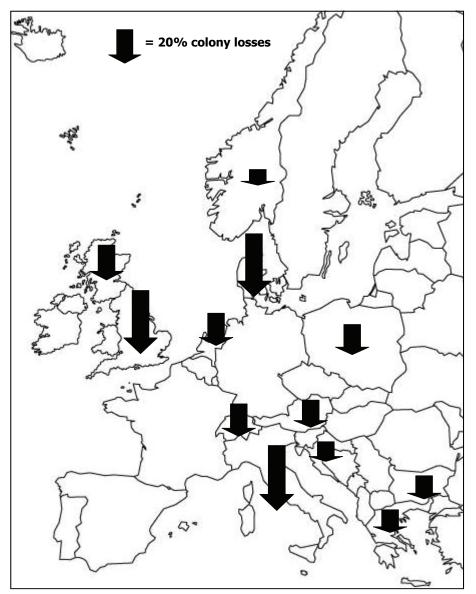


Fig. 2. Overview of recent colony losses in Europe. For details on individual countries please refer to papers in this Special Issue: Austria (Brodschneider et al., 2010); Bulgaria (Ivanova and Petrov, 2010); Croatia (Gajger et al., 2010); Denmark (Vejsnæs and Kryger, 2010); England (Aston, 2010); Greece (Hatjina et al., 2010); Italy (Mutinelli et al., 2010); Norway (Dahle, 2010); Scotland (Gray et al., 2010); Switzerland (Charrière and Neumann, 2010).

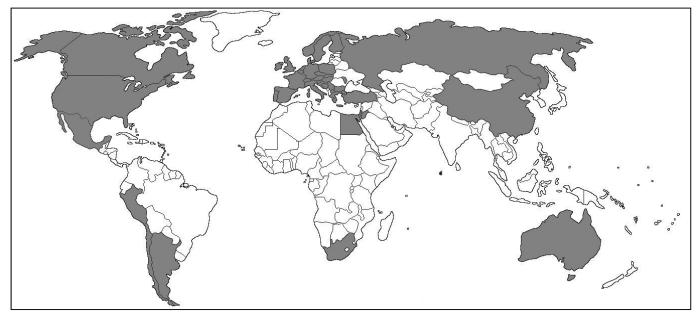


Fig. 3. The global COLOSS network ("Prevention of honey bee COLony LOSSes", consisting of 161 individual members from 40 countries (= grey areas).

specifically coined to describe a precisely defined set of symptoms (vanEngelsdorp *et al.*, 2009) and not colony losses *per se*. Indeed, honey bee colonies can die in many ways, and CCD is just one of them (vanEngelsdorp *et al.*, 2010). Finally, since both honey bee host and pathogens are genetically diverse, the symptoms and causes of colony losses may well be different in different regions.

Many well intentioned suggestions as to the possible causes of colony losses, including such improbable ideas as mobile telephones, genetically modified crops and nanotechnology, have perhaps overshadowed much more likely explanations such as pests and diseases, pesticides, loss of forage and beekeeping practices. For example, the long known major pest of A. mellifera apiculture, the ectoparasitic mite Varroa destructor has recently received comparatively little attention, but is certainly involved. Indeed, the broad patterns of CCD coincide with continents with different pressures from *V. destructor* (Fig. 1). Since African and Africanized honey bees survive without treatment for V. destructor (Martin and Medina, 2004), and the mite has not yet been discovered in Australia, this supports a central role of V. destructor for the current colony losses. In fact, data by Dahle (2010) strongly support this view, showing that regions with established mite populations had consistently higher losses than those without. After the development and dissemination of adequate mite control methods, however, losses due to V. destructor remained at tolerable limits until recently, suggesting that the mite alone cannot explain all of the recent losses.

Despite comprehensive recent research efforts on these colony losses, no single driver has yet emerged as the definitive cause of the phenomenon. Instead, interactions between multiple drivers are the most probable explanation for elevated over-wintering mortality, similar to the conclusions for the Isle of Wight disease (Bailey, 2002). At a global scale, most managed *A. mellifera* colonies are infested by

V. destructor, facilitating the potential interaction between this factor and multiple other potential drivers almost anywhere in the world. Moreover, many other prominent honey bee pathogens are now also almost globally distributed, for example *Nosema* spp. and several viruses (Allen and Ball, 1996; Ellis and Munn, 2005; Maori *et al.*, 2007; Fries, 2009). Multiple infections with pathogens and also interactions between pathogens and other suspected drivers of honey bee loss are therefore almost inevitable, at least in areas with established mite populations. Whilst the list of these other potential drivers is not novel, the evidence of such interactive effects, although limited, is important and growing. These interactions are particularly worrying, as sub-lethal effects of one driver could make another one more lethal; for example a combination of pesticides and pathogens.

Ascribing a definitive cause to losses has also been made much more difficult because of differing pathogen virulence and different host susceptibility in different regions, and different methods used by scientists in previous surveys and experiments. In order to eliminate this latter variability, an international standardisation of methods is urgently required (Nguyen et al., 2010). Moreover, the complex interactions between individual drivers of colony mortality and the high number of interacting factors easily exceed the research facilities of individual bee laboratories or even entire countries. Thus, efforts by individual countries to reveal the drivers of colony losses are probably doomed. The international COLOSS network (Prevention of honey bee COlony LOSSes) has therefore been created to coordinate efforts to explain and prevent large scale losses of honey bee colonies at a global scale (Figs 3 and 4). For that purpose, international standards will be developed for monitoring and research in the form of an online BEE BOOK, analogous to the RED BOOK of the Drosophila community (Lindsley and Zimm, 1992). Only this will enable collaborative large scale international research efforts to identify the

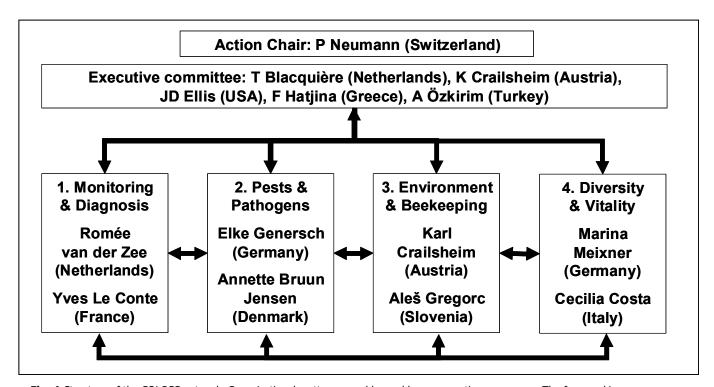


Fig. 4. Structure of the COLOSS network. Organizational matters are addressed by an executive core group. The four working groups (WG) concentrate on different aspects relevant for honey bee colony losses. WG 1 focuses on monitoring and diagnosis which are crucial to obtain reliable field data on losses, comparable between countries and years (Nguyen *et al.*, 2010). WGs 2-4 address in detail factors governing honey bee health at both individual and colony level (see Meixner *et al.*, 2010 for WG4). Co-operation across working groups is fundamental to address the interactions between factors driving mortality (e.g. between pathogens and pesticides for WGs 2 and 3).

underlying factors and mechanisms, such as global ring tests conductedacaricides (Harz *et al.*, 2010); the loss of genetic diversity (Meixner *et al.*, 2010; and loss of habitats (Potts *et al.*, 2010). In addition, gatheredto ensure common practices across diagnostic laboratories. Theseal., 2010; and loss of habitats (Potts *et al.*, 2010). In addition, gatheredefforts appear critical for the development of adequate emergencytogether for the first time in one place, a group of papers report onmeasures and sustainable management strategies.colony losses and possible causes in sixteen individual countries:

The COLOSS network does not directly fund research, but aims to coordinate national research activities across Europe and worldwide (Fig. 4). COLOSS comprises all three groups of stakeholders; scientists, beekeepers and industry with the aim of complementing rather than duplicating research approaches, and to create transnational synergies. Initiatives to obtain sustainable support for the network are in preparation. Networking is facilitated through conferences and scientific exchange programmes, but more importantly also through a large series of workshops for extension specialists and apiculturists. Only if we succeed in bridging the gap between bee science and apiculture will we achieve sustainable progress in the prevention of colony losses at a global scale.

For these reasons, this Special Issue of the *Journal of Apicultural Research* addresses the subject of colony losses. A mixture of Original Research Articles, Review Articles and Notes and Comments address the possible causes of honey bee colony losses: viruses (Berthoud *et al.*, 2010; Carreck *et al.*, 2010a,b; Martin *et al.*, 2010); *Nosema ceranae* (Paxton, 2010; Santrac *et al.*, 2010); *Varroa destructor* (Carreck *et al.*, 2010b; Dahle, 2010; Martin *et al.*, 2010); pesticides (Chauzat *et al.*, 2010b; Medrzycki *et al.*, 2010); the effects of

acaricides (Harz *et al.*, 2010); the loss of genetic diversity (Meixner *et al.*, 2010; and loss of habitats (Potts *et al.*, 2010). In addition, gathered together for the first time in one place, a group of papers report on colony losses and possible causes in sixteen individual countries: Austria (Brodschneider and Crailsheim, 2010; Brodschneider *et al.*, 2010); Bosnia and Herzegovia (Santrac *et al.*, 2010); Bulgaria (Ivanova and Petrov, 2010); Canada (Currie *et al.*, 2010); Croatia (Gajger *et al.*, 2010); Denmark (Vejsnæs and Kryger, 2010); England (Aston, 2010); France (Chauzat *et al.*, 2010a,c); Greece (Hatjina *et al.*, 2010); Italy (Mutinelli *et al.*, 2010); the Netherlands (Van der Zee, 2010); Norway (Dahle, 2010); Poland (Topolska *et al.*, 2010); Scotland (Gray *et al.*, 2010); Switzerland (Charrière and Neumann, 2010); and the USA (Ellis *et al.*, 2010; vanEnglesdorp *et al.*, 2010). Finally, two further papers consider the general status of both managed honey bees (Potts *et al.*, 2010) and non-*Apis* bees (Roberts and Potts, 2010) in Europe.

Acknowledgements

COLOSS is funded by EU COST Action FA0803. We are grateful to Dr Judy Chen and Dr Jay Evans for their valuable comments on this paper. We would also like to express our gratitude to all the authors and referees for their contributions to this important Special Issue and to Sarah Jones and Tony Gruba for editing and production.

References

- ALLEN, M F; BALL, B V (1996) The incidence and world distribution of honey bee viruses. *Bee World* 77:141-162.
- ASTON, D (2010) Honey bee winter loss survey for England, 2007-8. Journal of Apicultural Research 49(1): 111-112. DOI: 10.3896/IBRA.1.49.1.21
- BAILEY, L (2002) *The Isle of Wight Disease*. Central Association of Bee-Keepers; Poole, UK. 11 pp.
- BAILEY, L; BALL, B V (1991) Honey bee pathology. Academic Press; London, UK. 193 pp.
- BERTHOUD, H; IMDORF, A; HAUETER, M; RADLOFF, S; NEUMANN, I (2010). Virus infections and winter losses of honey bee colonies (*Apis mellifera*). *Journal of Apicultural Research* 49(1): 60-65. DOI: 10.3896/IBRA.1.49.1.08
- BRODSCHNEIDER, R; MOOSBECKHOFER, R; CRAILSHEIM, K (2010). Surveys as a tool to record winter losses of honey bee colonies: a two year case study in Austria and South Tyrol. *Journal of Apicultural Research* 49(1): 23-30. DOI: 10.3896/IBRA.1.49.1.04
- CARRECK, N L; BALL, B V; MARTIN, S J (2010a) The epidemiology of cloudy wing virus infections in honey bee colonies in the UK. *Journal of Apicultural Research* 49(1): 66-71.
 DOI: 10.3896/IBRA.1.49.1.09
- CARRECK, N L; BALL, B V; MARTIN, S J (2010b) Honey bee colony collapse and changes in viral prevalence associated with *Varroa destructor*. *Journal of Apicultural Research* 49(1): 93-94. DOI: 10.3896/IBRA.1.49.1.13
- CHARRIERE, J-D; NEUMANN, P (2010). Surveys to estimate colony losses in Switzerland. *Journal of Apicultural Research* 49(1): 132-133. DOI: 10.3896/IBRA.1.49.1.29
- CHAUZAT, M-P; CARPENTIER, P; MADEC, F; BOUGEARD, S; COUGOULE, N; DRAJNUDEL, P; CLÉMENT, M-C; AUBERT, M, FAUCON, J-P (2010a) The role of infectious agents and parasites in the health of honey bee colonies in France. *Journal of Apicultural Research* 49(1): 30-39. DOI: 10.3896/IBRA.1.49.1.05
- CHAUZAT, M-P; MARTEL, A-C; BLANCHARD, P; CLÉMENT, M-C; SCHURR, F; LAIR, C; RIBIÈRE, M; WALLNER, K; ROSENKRANZ, P; FAUCON, J-P (2010b). A case report of a honey bee colony poisoning incident in France. *Journal of Apicultural Research* 49 (1): 113-115. DOI: 10.3896/IBRA.1.49.1.22
- CHAUZAT, M-P; MARTEL, A-C; ZEGGANE, S; DRAJNUDEL, P; SCHURR,
 F; CLÉMENT, M-C; RIBIÈRE-CHABERT, M; AUBERT, M; FAUCON, J-P
 (2010c). A case control study and a survey on mortalities of honey
 bee colonies (*Apis mellifera*) in France during the winter of 2005-6. *Journal of Apicultural Research* 49(1): 40-51.
 DOI: 10.3896/IBRA.1.49.1.06
- CRAILSHEIM, K; BRODSCHNEIDER, R; NEUMANN, P (2009) The COLOSS puzzle: filling in the gaps. In: *Proceedings of the 4th COLOSS Conference, 3-4 March 2009. Zagreb, Croatia*, p. 46-47.

- CURRIE, R W; PERNAL, S F; GUZMAN-NOVOA, E (2010). Honey bee colony losses in Canada. *Journal of Apicultural Research* 49(1): 104-106. DOI: 10.3896/IBRA.1.49.1.18
- DAHLE, B (2010). The role of *Varroa destructor* for honey bee colony losses in Norway. *Journal of Apicultural Research* 49(1): 124-125. DOI: 10.3896/IBRA.1.49.1.26
- ELLIS, J D; EVANS, J D; PETTIS J S (2010). Colony losses, managed colony population decline and Colony Collapse Disorder in the United States. *Journal of Apicultural Research* 49(1): 134-136. DOI: 10.3896/IBRA.1.49.1.30
- BERTHOUD, H; IMDORF, A; HAUETER, M; RADLOFF, S; NEUMANN, P ELLIS, J D; MUNN, P A (2005) The worldwide health status of honey bees. Bee World 86: 88-101.
 - FANTHAM, H B; PORTER, A (1912) The morphology and life history of Nosema apis and the significance of its various stages in the socalled 'Isle of Wight Disease' in bees (Microsporidiosis). Annals of Tropical Medicine and Parasitology 6: 163-195.
 - FRIES, I (2009) Nosema ceranae in European honey bees (Apis mellifera). Journal of Invertebrate Pathology (in press). DOI:10.1016/j.jip.2009.06.017
 - GAJGER, I T; TOMLJANOVIĆ, Z; PETRINEC, Z (2010). Monitorin health status of Croatian honey bee colonies and possible reasons for winter losses. *Journal of Apicultural Research* 49(1): 107-108. DOI: 10.3896/IBRA.1.49.1.19
 - GRAY, A; PETERSON, M; TEALE, A (2010). An update on recent colony losses in Scotland from a sample survey covering during 2006-2008. *Journal of Apicultural Research* 49(1): 129-131.
 DOI: 10.3896/IBRA.1.49.1.28
 - GUTIERREZ, D (2009) Honey bee collapse strikes Japan, up to fifty percent of honey bees gone... *Natural News*, 28 April 2009. www.naturalnews.com/026151_Japan_honeybees_honey.html
 - HADDAD, N; BATAENEH, A; ALBABA, I; OBEID, D; ABDULRAHMAN, S (2009) Status of colony losses in the Middle East. In: *Proceedings of the 41st Apimondia Congress, Mointpellier, France.* p.36
 - HARZ, M; MÜLLER, F; RADEMACHER, E (2010). Organic acids: Acute toxicity on *Apis mellifera* and recovery in the haemolymph.
 Journal of Apicultural Research 49(1): 95-96.
 DOI: 10.3896/IBRA.1.49.1.14
 - poisoning incident in France. Journal of Apicultural Research 49 (1):HATJINA, F; BOUGA, M; KARATASOU, A; KONTOTHANASI, A; CHA-113-115. DOI: 10.3896/IBRA.1.49.1.22RISTOS, L; EMMANOUIL, C; EMMANOUIL, N; MAISTROS, A-DAUZAT, M-P; MARTEL, A-C; ZEGGANE, S; DRAJNUDEL, P; SCHURR,(2010) Data on honey bee losses in Greece: a preliminary note.F; CLÉMENT, M-C; RIBIÈRE-CHABERT, M; AUBERT, M; FAUCON, J-PJournal of Apicultural Research 49(1): 116-118.(2010c). A case control study and a survey on mortalities of honeyDOI: 10.3896/IBRA.1.49.1.23
 - IVANOVA, E N; PETROV, P P (2010) Regional differences in honey bee winter losses in Bulgaria during the period 2006-9. *Journal of Apicultural Research* 49(1): 102-103. DOI: 10.3896/IBRA.1.49.1.17
 - LINDSLEY, D L; ZIMM, G G (1992) *The genome of* Drosophila melanogaster. Academic Press; San Diego, USA. 1,133 pp.

- MAORI, E; LAVI, S; MOZES-KOCH, R; GANTMAN, Y; PERETZ, Y; EDELBAUM, O; TANNE, E; SELA, I (2007) Isolation and characterization of Israeli acute paralysis virus, a dicistrovirus affecting honey bees in Israel: evidence for diversity due to intra- and inter ROBERTS, S P M; POTTS, S G (2010). The status of European non--species recombination. Journal of General Virology 88: 3428-3438.
- MARTIN, S J; BALL, B V; CARRECK, N L (2010) Prevalence and persistence of deformed wing virus (DWV) in untreated or acaricide- SANTRAC, V; GRANATO, A; MUTINELLI, F (2010). Detection of treated Varroa destructor infested honey bee (Apis mellifera) colonies. Journal of Apicultural Research 49(1): 72-79. DOI: 10.3896/IBRA.1.49.1.10
- MARTIN, S J; MEDINA, L M (2004) Africanized honey bees have unique tolerance to Varroa mites. Trends in Parasitology 20:112-114
- MEDRZYCKI, P; SGOLASTRA, F; BORTOLOTTI, L; BOGO, G; TOSI, S; PADOVANI, E; PORRINI, C; SABATINI, A G (2010). Influence of brood rearing temperature on honey bee development and susceptibility to poisoning by pesticides. Journal of Apicultural Research 49(1): 52-59. DOI: 10.3896/IBRA.1.49.1.07
- MEIXNER, M D; COSTA, C; KRYGER, P; HATJINA, F; BOUGA, M; IVANOVA, E; BÜCHLER, R (2010). Conserving diversity and vitality for honey bee breeding. Journal of Apicultural Research 49(1): 85-92. DOI: 10.3896/IBRA.1.49.1.12
- MUTINELLI, F; COSTA, C; LODESANI, M; BAGGIO, A; MEDRZYCKI, P; FORMATO, G; PORRINI, C (2010). Honey bee colony losses in Italy. Journal of Apicultural Research 49(1): 119-120. DOI: 10.3896/IBRA.1.49.1.24
- NGUYEN, B K; VAN DER ZEE, R; VEJSNÆS, F; LE CONTE, Y; RITTER, W (2010). COLOSS Working Group 1: Monitoring and diagnosis. Journal of Apicultural Research 49(1): 97-99. DOI: 10.3896/IBRA.1.49.1.15
- PAXTON, R J (2010). Does infection by Nosema ceranae cause "Colony Collapse Disorder" in honey bees (Apis mellifera)? Journal of Apicultural Research 49(1): 80-84. DOI: 10.3896/IBRA.1.49.1.11
- POTTS, S G; ROBERTS, S P M; DEAN, R; MARRIS, G; BROWN, M A; JONES, H R; NEUMANN, P; SETTELE, J (2010) Declines of managed honey bees and beekeepers in Europe. Journal of Apicultural Research 49(1): 15-22. DOI: 10.3896/IBRA.1.49.1.02

- RENNIE, J; WHITE, P B; HARVEY, E J (1921) Isle of Wight Disease in hive bees. Transactions of the Royal Society of Edinburgh 52: 737-779.
- Apis bees. Journal of Apicultural Research 49(1): 137-138. DOI: 10.3896/IBRA.1.49.1.31
- Nosema ceranae in Apis mellifera from Bosnia and Herzegovina. Journal of Apicultural Research 49(1): 100-101. DOI: 10.3896/IBRA.1.49.1.16
- SOROKER, V; HETZRONI, A; YACOBSON, B; VOET, H; SLABEZKI, S; EFRAT, H; CHEJANOVSKY, N (2009) Colony losses in Israel: incidence of viral infection and beehive populations. In: Proceedings of the 41st Apimondia Congress, Mointpellier, France. p.38
- TOPOLSKA, G; GAJDA, A; POHORECKA, K; BOBER, A; KASPRZAK, S; SKUBIDA, M; SEMKIW, P (2010). Winter colony losses in Poland. Journal of Apicultural Research 49(1): 126-128. DOI: 10.3896/IBRA.1.49.1.27
- VAN DER ZEE, R (2010) Colony losses in the Netherlands. Journal of Apicultural Research 49(1): 121-123. DOI: 10.3896/IBRA.1.49.1.25
- VANENGELSDORP, D; EVANS, J D; SAEGERMAN, C; MULLIN, C; HAUBRUGE, E; NGUYEN, B K; FRAZIER, M; FRAZIER, J; COX-FOSTER, D; CHEN, Y; UNDERWOOD, R M; TARPY, D R; PETTIS, J S (2009). Colony Collapse Disorder: a descriptive study. PloS ONE 4: e6481.
- VANENGELSDORP, D; HAYES, J Jr; UNDERWOOD, R M; PETTIS, J S (2010). A survey of honey bee colony losses in the US, fall 2008 to spring 2009. Journal of Apicultural Research 49(1): 7-14. DOI: 10.3896/IBRA.1.49.1.03
- VANENGELSDORP, D; MEIXNER, M D (2009) A historical review of managed honey bee populations in Europe and the United States and the factors that may affect them. Journal of Invertebrate Pathology (in press). DOI 10.1016/j.jip.2009.06.011
- VEJSNÆS, F; KRYGER, P (2010). Factors involved in the recent increase in colony losses in Denmark. Journal of Apicultural Research 49 (1): 109-110. DOI: 10.3896/IBRA.1.49.1.20